

# 1926-27 Coupe and Sedan, 1928-29 Pickup Door, Window, Deck lid, and Interior

### **Outside Door Handles:** 1926-27 Coupe and Sedan 1928-29 Closed Pickup

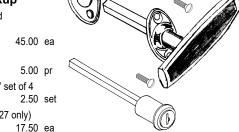
Handles, Die Cast, Chromed Non Locking, Fit RH or LH A-702350-P

Rubber Pads

B-35630

Mount screws, stainless 3/4" set of 4 B-46212-MS

Lock Cylinder (originally 26-27 only) B-41650

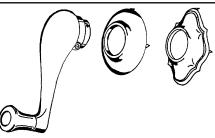


### **Inside Latch Handle Knob:** 1926-27 Closed Car, 1928-29 Pickup

Knob, chrome plated 10.00 ea A-35710 T-8320-BX Handle shaft anti-rattler, rubber 7.50



### Inside Window handles: 1926-27 Closed Car 1928-29 Pickup



A-702780-A	Window riser handle, chrome plated	12.50	ea
A-46250-P	Handle to shaft pin	0.25	ea
A-48139-A	Escutcheon, standard, chrome plated	5.00	ea
A-48139-B	Escutcheon, deluxe, chrome plated	7.50	ea
B-48284	Escutchion spring (under upholstery)	0.50	ea

### 1928-56 Panel Truck Back Door Handles

Chrome plated 10.00 ea

# A-702400-C Door Garnish Moldings,

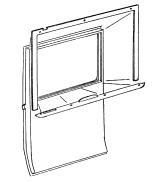
1926-27 Coupe & Tudor Sedan, 1928-29 Pickup

Stamped Steel

Door lower, finger pull A-80033-S 175.00 pr


Door upper frame 1928-29 Pickup Style

A-80025 RH 95.00 ea A-80026 ΙH 95.00 ea



### 1926-27 Coupe **Quarter Window Garnish Moldings**

Fiberglass with return flange against door edge, not a raw edge





### 1926-27 Tudor Sedan **Quarter Window Garnish Moldings**

Upper

T-56051-UQ not avbl

Lower

(1928-31: Trim to fit 1926-27) A-56050-Q 175.00 pr

### 1926-27 Coupe & Tudor Back Window Garnish Molding

Fiberglass with return flange against door edge, not a raw edge. RWM2627CS 230.00 ea

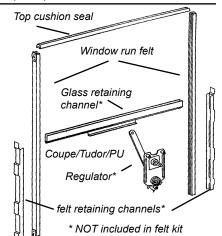


## 1928-29 Pickup Back Window Garnish Moldings



A-83820-AR 1928-29 Pickup, stamped steel 32.50 ea

Typical 1926-27 Coupe, 1928-29 Pickup Window Parts



# Felt Kits

Includes window run felt channels for 2 windows. both right and left sides. Felt channels have attaching clips installed. Window top seals (sponge style) and adhesive are included.

A-45983-PU 1926-27 Coupe & Tudor, 1928-29 Pickup cab 120.00 ea

Window Glass Top Cushion Only Sponge style top cushion is included in window felt kits as needed. 1926-27:

Cushon, fits in retainer 7.50 ea T-8399-T T-8399-TR Retainer, steel 35.00 ea 1928-33 Sponge style, glue in 5.00 ea A-45983-T

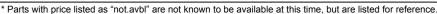
Regulators and Glass Channel: Coupe, Tudor and Pickup

A-48105-A	Regulator: RH Door and Quarter	65.00	ea
A-48106-A	Regulator: LH Door and Quarter	65.00	ea
A-45962-S	Channel: fits RH or LH door	30.00	ea
A-56787	Channel: fits RH or LH quarter (tudor sedan)	30.00	ea

Window Glass to Frame Setting Tape

B-37193-A	all years, 20 ft, 1/32" thick	17.50 ea
B-37193-A B-37193-B	all years, 20 ft, 3/64" thick	17.50 ea
B-37193-C	all years, 20 ft, 1/16" thick	25.00 ea
B-37193-D	all years, 20 ft, 5/64" thick	30.00 ea







1926-27

1928-33

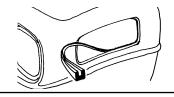


# 1926-27 Coupe and Sedan, 1928-29 Pickup Door, Window, Deck lid, and Interior, cont

### Fixed Quarter & Back Window **Glass Rubber Channels**

1926-36 Coupe & Sedan

B-704220 15.00 ea



### Door Latches, Striker, bumpers 1926-27 Coupe & Sedan 1928-29 Pickup







A-80081	Door latch: LH	150.00	ea
A-80082	Door latch: RH	145.00	ea
A-80055-RK	Latch repair: Spring & rivet kit for both sides	30.00	ea
A-80331	Door latch striker	12.50	ea
A-702610-NS	Door rubber bumper kit	10.00	set
A-80332	Door Jamb Bumper Retainer (28-29 PU only)	7.50	ea
A-76819	Male dovetail, chrome plated	5.00	ea
A-80333	Dovetail Socket (28-29 PU only)	12.50	ea

#### **Weather Seals**

Windlacing was used to seal the front, top, and back of doors. A rubber seal strip was attached under the upholstery at to bottom of door.

dovetail

### **Lower Door Seal**

T-46480-DS

A-701980	Front doors use 1 ea, Rear doors 1/2 each	15.00 ea	
Interior Trim	Screw Sets		
AH-288	1928-29 Closed pickup cab	22.50 set	
1926-27 Coupe & Tudor Sedan Sill Plates			
T-46480-CS	fits bodies with wood framing around windows	not.avbl	

fits bodies with wood framing around windows

## fits bodies with steel framing around windows Trunk Lid Hinges, Latch, and Prop 1926-27 Coupe

Note: 1926-27 trunk lids did not use bumpers.

T-9485-C	Hinges, original pin style	115.00	pr
T-9487-A	Prop,	70.00	ea
T-9486-X	Prop catch on body,	20.00	ea
T-9488	Alignment	27.50	pr
T-9545-L	Latch, original style 25.0	0 ea	
T-9484-B	Latch Key, Chrome 10.0	0 ea	

Use to unlatch and lift lid



not.avbl

### Door Hinges: 1926-27 Coupe & Sedan 1928-29 Pickup and Panel Door

Cast steel. Drilled for hinge pin only. Body mounting holes are not drilled. Cut to length.

Ford used two styles of hinges, complete hinges will replace all hinges, individual straps will not replace spline type hinge.

## Hinges:

A-46300-TC	Cowl strap only	60.00 ea
A-46300-TD	Door strap only	60.00 ea
A-46300-TS	Set of 6 hinges with pins	700.00 ea
Pins and Screws:		
A-46335	Hinge Pins, plain	1.00 ea
A-46335-SS	Hinge Pins, Stainless	5.00 ea

Hinge screws are 1/4-28 with countersunk lockwashers.

1.00 ea

### **Door Check Straps**

Rubber Loop Style

### **Loop Check Straps**

A-162592-6 6" 7.50 ea A-162592-7 7.50 ea A-162592-8 7.50 ea

